EmcoControls

CONSTRUCTION AND DESIGN OF INSTRUMENTS FOR FLOW, LEVEL AND TEMPERATURE

EMCO Meter Run with Transmitter Flanges for Compact Mounting, Type CompaQ

Principle

EMCO Meter Run type CompaQ is used as primary element in flow measurement of liquid, gas and steam according to the differential pressure principle. The differential pressure transmitter and 3 way manifold valve is mounted directly on the CompaQ ensuring an faster and more safe installation on site.

Construction

Design and calcu-

lation standards : ISO 5167, BS 1042, ASME Fluid Meters, DIN 19205,

Shell Flow Meter Engineering Handbook,

Sizes : DN 10 – DN 100, 3/8" - 4".

Pressure rating : PN 10 - 400, 150 - 2500 lbs

Plate thickness : 3 mm.

Vent or drain hole : On request.


Material : AISI 316, other on request.

Pipe run : Can be honed for increased accuracy.

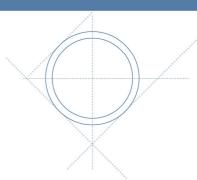
Pressure taps : Transmitter flanges with a 54 mm centre distance.

Connection : Flanges with flat or raised face or groove according to DIN 2526,

2513 or 2512, or RF and RTJ according to ANSI B 16.5

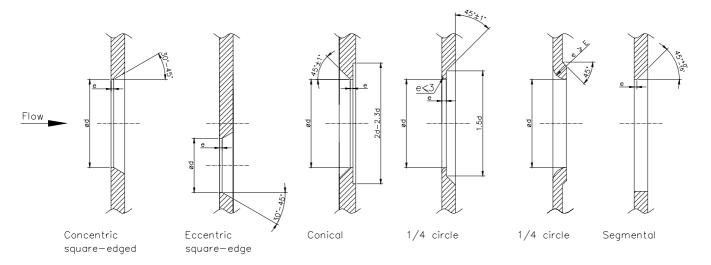


0-03-036-1e



Orifice plate shapes

: Square edge concentric, square edge eccentric, conical, 1/4 circle, segment. Orifice plates are bevelled on the down stream side except for 1/4 circle orifice plate.



Marking : The carrier rings are marked with "+" and "-" and flow direction.

Technical Data

Accuracy : +/- 0,5 - 1 %

Pressure loss : Depending on β , for β equal to 0,6 : ca. 60 %

of the differential pressure measured

Limits for

Reynolds No : Re > 1260 x β^2 D according to ISO 5167

2000 < Re < 108 according to ASME MFC-3M

Sizes

DN	Inch	Total length
10	3/8"	400
15	1/2"	550
20	3/4"	700
25	1"	900
32	1 1/4"	1100
40	1 ½"	1300
50	2"	1500
65	2 ½"	1600
80	3"	1800
100	4"	2200

All dimensions in mm.